

Leeson Lane, Dublin 2. Telephone: 01-678 3485/86. Fax: 01-678 3493. email: info@mcib.ie www.mcib.ie

The Marine Casualty Investigation Board was established on the 25th March, 2003 under the Merchant Shipping (Investigation of Marine Casualties) Act, 2000.

The copyright in the enclosed report remains with the Marine Casualty Investigation Board by virtue of section 35(5) of the Merchant Shipping (Investigation of Marine Casualties) Act, 2000. No person may produce, reproduce or transmit in any form or by any means this report or any part thereof without the express permission of the Marine Casualty Investigation Board. This report may be freely used for educational purposes.

REPORT OF THE INVESTIGATION INTO THE FATAL INCIDENT ABOARD *"FV LIBERTY"* ON

14th FEBRUARY 2013

REPORT NO. MCIB/230 (No.4 OF 2014)

Report MCIB/230 published by The Marine Casualty Investigation Board. Printed 10th November 2014.

2

		PAGE
1.	SUMMARY	4
2.	FACTUAL INFORMATION	5
3.	NARRATIVE	13
4.	ANALYSIS	18
5.	CONCLUSIONS	21
6.	SAFETY RECOMMENDATIONS	22
7.	APPENDICES	23
8.	CORRESPONDENCE RECEIVED	31

1. SUMMARY

(Note: All times are in UCT)

The "FV Liberty" a 13.32 metre (m) Length Overall (L.O.A.) Irish registered fishing vessel departed Dunmore East at approximately 23.59 hrs on the 13th February 2013, with a Skipper and two crewmembers on-board, to go single net bottom trawling.

At 12.30 hrs on the 14th February 2013, the fishing gear was shot away at a position approximately 23 miles south of the Old Head of Kinsale. Hauling of the gear commenced at 17.50 hrs and during the hauling operations, the bag rope failed, causing a split link to strike a crewmember. The crewmember was fatally injured.

2. FACTUAL INFORMATION

Vessel Particulars

Name of Vessel:	"FV Liberty" (See Photograph No. 1)
Fishing No:	W216
Year of Build:	1986
Overall Length:	13.32 m
Breadth:	4.96 m
Depth:	2.97 m
Engine:	Baudouin, 6 cylinder four stroke, turbocharged, diesel engine of 221 KW Capacity.
General Description of Craft:	Traditionally built steel vessel of carvel form, with a raked stem and transom stern. The vessel was of decked design, with a three-quarters length shelter deck (See Photograph No. 1).
	A two-drum trawl winch was fitted on main deck under the aft end of the shelter deck. A two drum net drum was fitted on gantry towards the transom of vessel. On the port side of the main deck a tubular steel landing derrick was fitted.
	Vessel powered by a Baudouin, 6 cylinder four stroke, turbocharged, diesel engine of 221 KW Capacity.
	A wheelhouse fitted at the forward end of the vessel and the engine room fitted under the main deck forward.
Code of Practice:	A Code of Practice ¹ , Declaration of Compliance for the "FV Liberty" was carried out on the 9th November 2011 and was valid until 24th May 2014. The Marine Survey Office carried out the Code of Practice inspection.
Safety Statement:	A safety statement was on-board the vessel and the Skipper's name was on the statement.
Type of marine casualty or incident:	Very Serious Marine Casualty.
Location of incident:	23 miles south of the Old Head of Kinsale (See Appendix 7.1 approximate position of casualty).
Place on board:	Port side on main deck.

¹Code of Practice for the Design, Construction and Equipment of small fishing vessels of less than 15 m length overall is referred to as the Code of Practice in this report.

5

Injuries/fatalities:	1 fatality.
Damage/ environmental impact:	Nil.
Persons on board:	3



Photograph No. 1: "FV Liberty"

2.1 Crew Particulars

The Skipper was 31 years of age and had been a fisherman all his working life. He owned small fishing vessels from 2006 until January 2013. No records were produced by the Skipper or could be found in the State's data banks of him completing the mandatory safety training courses or being in possession of Radio Operators Short Range Certificate Module 2. He had worked for a total of six days on the *"FV Liberty"* prior to the incident.

The first crewmember was 20 years of age. Prior to the incident the crewmember's entire seagoing experience was working on the *"FV Liberty"* for approximately three months during holidays. A review of records determined that this crewmember had not undertaken the mandatory safety training courses.

The second crewmember (henceforth referred to in this report as 'the casualty') was 24 years of age (DOB 11/12/88) and it is understood that he had worked sporadically as a fisherman during his working life. It is understood this was his first day on this vessel. A review of the records determined that the casualty had not undertaken the mandatory safety training courses.

2.2 Environmental Conditions

Winds:	Moderate, Force 4.
Visibility:	Good.
Seastate:	Rough, mainly swell from a westerly direction and a moderate sea from a northwesterly direction.

(See Appendix 7.2 Met Éireann weather report).

2.3 Radio Equipment

During the incident communication difficulties were reported. To carry out radio communications it was necessary to transmit on a Cobra VHF and receive on a Sailor VHF.

Several deficiencies were found with the radio equipment, including; faulty GMDSS radio batteries, dirty connectors on Sailor RT 2048 VHF antenna, power connector and handset and the Cobra VHF had the incorrect MMSI Number programmed into the unit.

2.4 Protective Headgear

No protective headgear was provided aboard the vessel for the use of the crew.

2.5 Lifting Equipment


The lifting equipment on the vessel consisted primarily of the following elements; a trawl winch, cod end derrick, head block on derrick, lead sheaves from base of cod end derrick to winch, the messenger rope, lazy deckie (also known as a splitter rope or bag rope) and connection (split links) between lazy deckie and messenger rope. (See Photographs Nos. 2, 3 & 4).

The main components of the lifting equipment were found generally to be in a poor condition with excessive wear apparent. On the head of the lifting derrick two sets of blocks were secured; the block used for the lazy deckie messenger rope was found to be in a badly worn condition. (See Photographs Nos. 5, 6 & 7) and (Photographs Nos. 9, 10, 11 & 12 in Appendix 7.3).

The positioning of the pair of blocks would be prone to jamming ropes passing through one of the blocks.

The split links connection consisted of a Boss DL 21 Split Link attached to the messenger rope and an unmatched split link that would have been attached to the lazy deckie rope. The Boss DL 21 Split Link had a rated load safe working load of 1.4 tonnes. There were no identification marks on the unmatched split link. (See Photograph No. 3).

The two split links were of different sizes and on initial inspection they were found to be jammed together and thus would not be able to move freely through blocks and over sheaves (See Photograph No. 8).



Photograph No. 2: Arrangements of Ropes and Components on Cod End Derrick

The Boss DL 21 Split Link was found to weigh 575 grams and the unidentified link 188.3 grams.

The messenger rope was spliced into a Boss DL 21 Split Link. The lazy deckie rope was stated to have been spliced into the unidentified split link (See Photograph No. 3).

The lazy deckie and the unidentified split link were part of the equipment supplied by the Skipper.

The messenger rope consisting of a three-stranded hawser laid 24mm polysteel rope had a breaking load of 10,490 kgs.

Cont. FACTUAL INFORMATION



Photograph No. 3: Close-up of Split Links



Photograph No. 4: Split Links

It was not possible to determine the type of lazy deckie rope as it was cut away in the incident. As there was no rope attached to the unidentified split link it is reasonable to conclude that the lazy deckie rope failed at the connection to the unidentified split link.

No certification for the vessel's lifting equipment was provided as required by the Safety, Health and Welfare at Work (General Applications) Regulations 2007.

FACTUAL INFORMATION Cont.



Photograph No. 5: Arrangement of Blocks on Derrick Head




Photograph No. 6: Block at Derrick Head that Lazy Deckie, Split Links & Messenger Rope Passed Over

10



Photograph No. 7: Close-up of Head Block



Photograph No. 8: Jammed Split Links

2.6 Risk Assessment

A requirement for Fishing Vessels under the Safety of Health & Work Act 2005 is that a vessel's owner must complete, an assessment of the health and safety risks arising in the normal course of work activities or duties on the vessel. An example of a suitable standard or written risk assessment is available from the Health & Safety Authority.

A standard risk assessment form was provided by the Owner for the "FV Liberty", which included the names of the crew on-board the vessel at the time of the incident. The document was dated the 1st January 2013, which pre-dates the dates the crew on-board at the time of the incident joined the vessel.

Parts of the Risk Assessment, which was signed by the Owner, states:-

- All crew have completed the 3-day mandatory Basic Safety Training and hold a valid BIM Safety Training card, or meet the training requirements as set out in S.I. 587 of 2001.
- Hard hats are provided and worn when slinging or lifting loads.
- The VHF radio equipment on the vessel is in good working order.
- Deck equipment, such as, derricks, gallows, winches, pot haulers and powerblocks are in good condition.
- The hydraulic systems are maintained and serviced regularly.
- The lifting gear is not overloaded.

The Skipper was unaware of a Risk Assessment Document being on-board the vessel or the requirements of same.

2.7 Previous Failures Of Lifting Equipment

The investigation was made aware of the fact that a previous incident (within three months of the incident under review) had occurred with failure of lifting equipment on the vessel and that it had resulted in an injury to a crewmember. The incident was not reported to the authorities as required by the Merchant Shipping (Investigation of Marine Casualties) Act 2000.

3. NARRATIVE

When the vessel was berthed in Dunmore East prior to the voyage, one of the vessel's trawl nets that had been supplied by the Owner, was exchanged for a used net supplied by the Skipper. The Skipper's net had been kept in storage and had not been used since October 2012. The net was apparently changed because it was deemed to be more suitable for the intended fishing grounds that the vessel was going to fish in.

The casualty joined the *"FV Liberty"* at 22.45 hrs on the 13th February 2013. Prior to sailing, he looked around the vessel and assisted in loading stores.

The "FV Liberty" a 13.32 m L.O.A. Irish registered fishing vessel departed Dunmore East at approximately 23.59 hrs on the 13th February 2013 with a Skipper and two crewmembers on-board, to go single net bottom trawling.

The Skipper kept the first watch until 04.30 hrs on the 14th February 2013. The watch was then handed over to the casualty who kept the watch until 07.00 hrs, at which time the watch was handed over to the first crewmember who kept the watch until 09.30 hrs. The watch was then handed back to the Skipper.

The fishing gear was shot away at 12.30 hrs at a position approximately 23 miles south of the Old Head of Kinsale. The fishing gear was towed until approximately 17.50 hrs when hauling operations were commenced. During the towing operations the Skipper was keeping the watch.

The hauling procedure consisted of, hauling the trawl warps onto the winch, unclipping the trawl doors and hanging them off on the gallows. The net would then be brought to the surface using combination rope bridles that would be attached to the net and the trawl wires on the winch and by winding the bridles onto the trawl winch. The bridles would then be unclipped from the net and the body of the net would then be wound on to the net drum.

A messenger rope would then be clipped onto one of the port side bridles; the messenger rope passing through sheaves and through the head block on the landing derrick.

The aft end of the messenger rope would then be clipped on to the lazy deckie/bag rope/splitter rope attached to the trawl. The trawl cod end would then be hauled on-board on the port side of the vessel, using the trawl winch and cod end derrick.

During the critical phase of the hauling operation all three crewmembers were on the deck of the vessel. The Skipper was showing the casualty the procedure for hanging off the trawl doors, clipping on and off the bridles, and clipping on the messenger rope onto the lazy deckie. The first crewmember was operating the winch. Once the lazy deckie was clipped on, the Skipper returned to the wheelhouse, brought the vessel into position to haul aboard the cod end, then returned to the deck and positioned himself on the port side of the vessel near the fish conveyor system. The casualty was standing towards the aft end of the vessel so as to be out of the way of the suspended load.

Whilst the cod end was being lifted out of the water the messenger lifting rope suddenly went slack, with split links falling to the deck. The Skipper noted the casualty slump to the deck with blood pouring profusely from the left side of his head.

Realising that the crewmember was seriously injured, the Skipper decided not to move him, but make him as comfortable as possible and request helicopter assistance.

The Skipper contacted the Coast Guard at Marine Rescue Sub Centre, Valentia by VHF Radio and requested helicopter assistance.

To manoeuvre the *"FV Liberty"* in preparation for the helicopter evacuation of the casualty, the Skipper cut away the cod end of the net, which was lying alongside the port side of the vessel. The lazy deckie rope that failed was attached to the cod end of the net, which was cut away and jettisoned.

Once the helicopter arrived on the scene the Skipper had to jettison fish boxes stored on the forecastle of the vessel to make a landing place for the helicopter Winchman.

3.1 Actions by Emergency Services

At 18.25 hrs on the 14th February 2013 MRSC Valentia picked up very broken communications on Channel 16 requesting the immediate helicopter evacuation of an injured crewman. Communications were so poor that MRSC were unable to fully obtain an exact position. R115, the Shannon based rescue helicopter, which was airborne on a training exercise at the time was tasked.

At 18.29 hrs MRSC sent PAN broadcast requesting information on *"FV Liberty"* and possible injury to a crewman.

At 18.31 hrs *"FV Corona Gloria"* responded to MRSC Valencia and identified the casualty as the *"FV Liberty"*. They passed information regarding the head injury to the crewman and the position of the vessel. This information was passed to R115 at 18.32 hrs.

At 18.42 hrs MEDICO Cork (the National Maritime Telemedical Assistance Service provided by the Emergency Department at Cork University Hospital) was contacted for advice. Due to communication difficulties between MRSC Valencia

and the *"FV Liberty"* it was not possible to place a link call directly between the vessel and MEDICO Cork.

MEDICO Cork advised that the casualty be kept in the sitting position if conscious. This information was relayed to the *"FV Liberty"* by MRSC Valencia and the *"FV Corona Gloria"*.

At 18.43 hrs information was passed to *"FV Liberty"* via *"FV Corona Gloria"* on the High Line Technique to be used for helicopter evacuation of the casualty.

At 18.54 hrs R115 helicopter requested R117 (Waterford based helicopter) be placed on standby in case R115 was unable to complete winching due to fuel constraints.

At 19.09 hrs R115 requested "FV Liberty" to increase speed to 5 knots.

At 19.17 hrs R115 advised that the deck of vessel was very small and requested R117 to proceed. R117 was then tasked and Courtmacsherry lifeboat was placed on standby.

At 19.22 hrs the automatic identification system (AIS) indicated that R115 was in the process of winching.

At 19.25 hrs "FV Liberty" advised R115 that the casualty had lost consciousness.

At 19.44 hrs Courtmacsherry All Weather Lifeboat was tasked.

Due to the rough sea state conditions, the motion of the vessel and the small deck area, it took until 19.46 hrs to land the Winchman on the deck.

On arrival on the foredeck of the vessel the Winchman noted the casualty being cradled in the lap of the first crewmember who appeared very upset and traumatised; they were positioned on the main deck. The Winchman, who was on the upper deck awaiting the arrival of his medical bag from the helicopter, observed that the casualty had one eye open and the other closed. He signalled to the first crewmember to check if the casualty had a pulse but the crewmember was unable to do so. The Winchman was concerned that the casualty had already died by now, so he signalled for the first crewmember to commence chest compressions while he got his equipment on-board the vessel. The first crewmember attempted chest compressions but ceased very quickly and became very visibly shaken and emotional.

At 19.49 hrs R115 departed the scene for Cork Airport to re-fuel.

Once the Winchman arrived at the casualty's side he immediately checked for a carotid pulse which was absent. He asked the first crewmember if they had seen

Cont.

the casualty stop breathing, to which they replied that he had just stopped as the Winchman was waiting for his kit to arrive on-board the vessel.

The Winchman placed the casualty flat on his back and showed the first crewmember how to do chest compressions. The Winchman got an I-Gel airway ready for insertion to secure the casualty's airway before he commenced using a medical Bag Valve Mask (BVM), to deliver 100% oxygen to the casualty. Whilst the Winchman was preparing his equipment, the Skipper joined them and was instructed by the Winchman to take up C-Spine control to reduce the risk of spinal injury. When the Winchman placed his hand on the casualty's head, to tilt the head back for airway insertion, he found that there was a large open fracture to the left side of the skull. Upon inspection he observed the casualty sustained extensive head injuries.

A large pair of dressings was placed on the casualty's skull and secured as best as possible. Once the dressings were secured the Winchman checked for the pulse again but it was absent. With the absence of a pulse, a fixed dilated right pupil, a large open skull fracture and large amounts of blood visible, it was determined that the casualty had an injury that was incompatible to life.

At 19.54 hrs the Winchman advised that the casualty was possibly deceased.

At 20.08 hrs R117 arrived on scene and it was decided to airlift the casualty from the "FV Liberty".

At 20.42 hrs R117 had a stretcher on-board "FV Liberty".

During the winching lift operation the Winchman and stretcher were inadvertently pulled off the deck and a large swing developed to such a degree that the cable made contact with some airframe components of the helicopter. The cable failed in overload and both the Winchman and stretcher entered the water.

The helicopter emergency winching system was immediately deployed and the Winchman managed to re-secure himself and the stretcher to the winch and were recovered. The Winchman later reported that his personal locator beacon (SARBE) did not activate when he entered the water.

At 20.52 hrs R117 reported that the Winchman and stretcher were safely recovered on-board the helicopter.

At 21.01 hrs the Courtmacsherry lifeboat arrived on scene. The lifeboat escorted the trawler to the shelter of Holeopen Bay whereupon two members of the lifeboat crew were transferred to assist the crew of the "FV Liberty". The "FV Liberty" berthed alongside in Kinsale at 01.05 hrs and the lifeboat returned to her mooring in Courtmacsherry at 02.10 hrs.

At 21.50 hrs R117 at Cork Airport, the Winchman was taken to Cork University Hospital by ambulance for a medical check-up. The Winchman suffered some bruising and soft tissue injury but was not detained overnight.

At 22.30 hrs the casualty was pronounced dead at Cork Airport by a Doctor and transferred to the mortuary by ambulance.

3.2 Autopsy Report

The autopsy report on the casualty concluded that the casualty suffered a very significant blunt force trauma to the left side of the head with a very extensive depressed fracture of the skull, tearing of the dura and very severe cerebral trauma. There were no significant injuries to the remainder of the body. There were no defence injuries and the findings are in keeping with the incident described. There was no evidence of drowning.

3.3 Survey & Inspection

The vessel had undergone a Code of Compliance Inspection on the 9th November 2011 and a Flag State Inspection on the 10th December 2012.

The Flag State Inspection found deficiencies with the vessel's fire and safety equipment.

The MCIB inspection of the vessel following the incident highlighted deficiencies with radio equipment, first aid equipment, crew certification and safety equipment.

4. ANALYSIS

The purpose of the analysis is to determine the contributory causes and circumstances of the incident as a basis for making recommendations to prevent similar incidents occurring in the future.

4.1 The Incident

The casualty was standing on the port side of the deck as the fishing gear was being lifted on-board. The connection between the lazy deckie rope and the unidentified split link failed. The split links fell and struck the casualty on the head causing a fatal injury. It could not be determined whether the rope failed or if it was the splice attaching the rope to the unidentified split link.

The failure was sudden and unexpected. The height in which the split links fell from is unknown however, it is likely that it was from a point nearer the head of the derrick.

4.2 Split Links

The split links connecting the lazy deckie and messenger ropes were not a matched pair and were susceptible to becoming jammed when passing over blocks.

4.3 Lifting Equipment

The main items in the vessel's lifting equipment, namely winch, sheaves, split links, blocks and derrick were noted to be in a poor condition. (See Photographs Nos. 4, 5, 6, 7) and (Photographs Nos. 9, 10, 11 & 12 in Appendix 7.3).

The split links fell as a result of a failure of the attachment of the lazy deckie rope to the unidentified split link. The rope was eye spliced to the link and for the failure to have occurred, the eye splice must have pulled out or the rope broke.

If the rope or split links got jammed in the derrick block, the winch could have put forces on the rope or splices that they were unable to withstand. Alternatively, the lazy deckie rope could have been in a poor condition, resulting in its failure.

If the elements in the vessel's lifting equipment had been examined as required by Section 61 of the Safety, Health and Welfare at Work (General Applications) Regulations 2007, the chances of an accident occurring would have been substantially reduced.

4.4 Personal Protective Equipment

No hard hats were provided as required by Section 62 of the Safety, Health and Welfare at Work (General Applications) Regulations 2007 and Fishing Vessel Code of Practice Chapter 6. If hard hats had been provided to the crew, it could have reduced the severity of injury to the casualty.

4.5 Risk Analysis

Whilst there was a Risk Assessment Document provided by the Owner on the vessel it appears to have been a paper exercise. The Skipper was unaware of its existence and no scrutiny of its contents was carried out. The risks associated with the vessel's lifting equipment was not made known to the crewmembers.

No proper assessment of the risks involved or actions to migrate risks was carried out.

There was no verification of the compatibility of the equipment placed on-board in Dunmore East with the existing lifting equipment carried out.

4.6 Crew Training & Experience

None of the crewmembers on-board the vessel at the time of the incident had carried out the mandatory safety training as required by S.I. No. 587/2001 - Fishing Vessel (Basic Safety Training) Regulations, 2001. If the crew had undergone the basic safety training they would have been more aware of the procedures to have been adopted in the emergency.

The Skipper was an experienced fisherman but was relatively new to the vessel. The casualty had only joined the vessel a few hours before the incident and the first crewmember had very limited fishing experience. The first crewmember was tasked to operate the vessel's lifting equipment but would not be considered sufficiently experienced to conduct such a task.

4.7 Radio Equipment

There were several deficiencies in the vessel's radio equipment that prevented clear communication with the emergency services. In particular, it was not possible for MEDICO Cork to communicate directly with the vessel.

4.8 Emergency Services

Air/Sea rescue operations by their very nature are often performed in very hazardous and challenging environments. In particular winching operations conducted at night from an unstable and confined deck space poses significant risk to those involved. The level and exposure to risk must be considered against the reward of saving life. In this particular incident the Winchman determined that the casualty had suffered a fatal injury on deck. The decision to perform a stretcher lift of a deceased person in such a hostile environment may have exposed the Winchman to unnecessary risk. However, the aviation aspects of this particular incident were the subject of a separate investigation by the helicopter operator.

5. CONCLUSIONS

- 5.1 The casualty was fatally injured as a result of being struck on the head by a pair of split links that fell from a height during the hoisting of the cod end of the trawl net.
- 5.2 The split links fell due to the failure of the attachment of the lazy deckie rope to the split link.
- 5.3 The cause of the failure of the rope could not be ascertained due to the fact that the rope and part of the net was jettisoned overboard in preparation for manoeuvring the vessel for the helicopter recovery operation.
- 5.4 It is known that the split links used for the joining of the lazy deckie to the messenger rope were not compatible and prone to jamming and that the head block used for the lazy deckie messenger ropes were in a poor condition.
- 5.5 Protective head-gear in the form of hard hats was not provided for during the net lifting operation. Provision of same may have reduced the level of injury inflicted on the casualty.
- 5.6 Whilst there was a safety statement on-board the vessel the Skipper and crew were unaware of it and were not familiar with its contents.
- 5.7 None of the crew was experienced or fully conversant with the operation of the vessel or had undergone the basic safety training as required by S.I. No. 587/2001 Fishing Vessel (Basic Safety Training) Regulations, 2001.
- 5.8 If the crew had undertaken the basic safety training, they would have been better prepared to deal with the unfolding events that occurred on the night of the incident.
- 5.9 The vessel's radio equipment was in poor condition, communications were difficult and as a result vital medical information could not be provided directly to the vessel.
- 5.10 The vessel did not comply with the requirements of the Fishing Vessel Code of Practice. The deficiencies in place on-board *"FV Liberty"* during the MCIB investigation showed that risk assessment was not completed, annual inspection was not carried out for lifting equipment, and personnel had not completed the required training.

6. SAFETY RECOMMENDATIONS

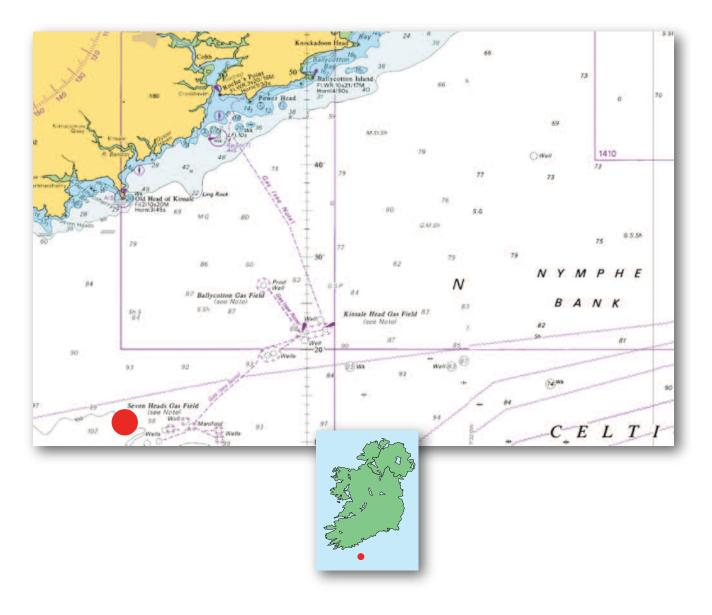
- 6.1 That the Minister for Transport, Tourism & Sport should include the requirement that lifting equipment comes within the scope of the Code of Practice Survey.
- 6.2 That Owners and Skippers should comply with all the requirements of the Code of Practice and specifically as per Chapter 4.5, which deals with Fishing & Handling Equipment.
- 6.3 That Owners and Skippers should comply with the Safety, Health and Welfare at Work (General Applications) Regulations 2007 for inspection and certification of lifting equipment.
- 6.4 That Owners and Skippers should ensure all crew when working on deck are wearing the appropriate personal protective clothing.

- 23

7. APPENDICES

		PAGE
7.1	Approximate Location of Casualty	24
7.2	Met Éireann Weather Report	25
7.3	Photographs	29

APPENDIX 7.1

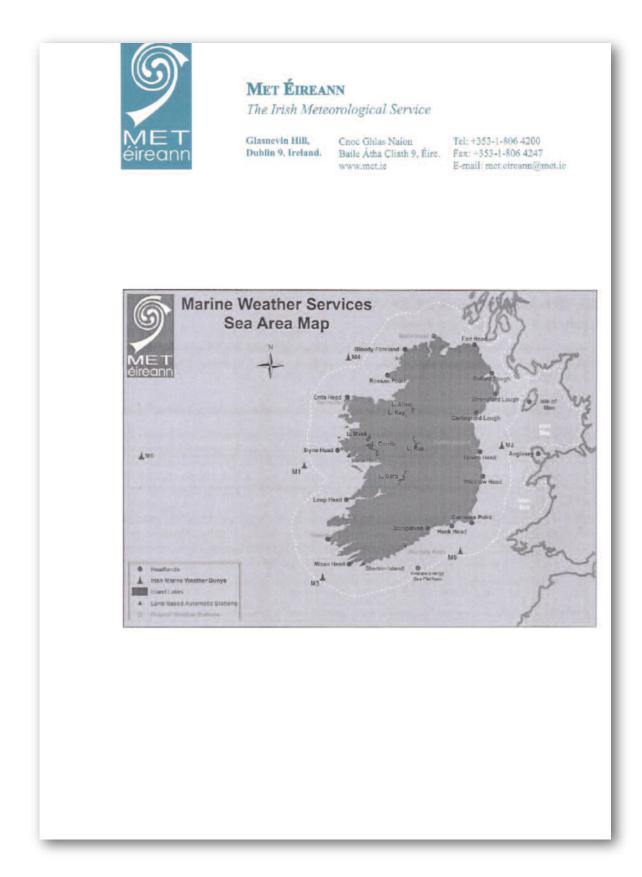


Appendix 7.1 Approximate Location of Casualty.

MET ÉIREANN The Irish Meteorological Service Glasnevin Hill, Tel: +353-1-806-4200 Cnoc Ghlas Naion Dublin 9, Ireland. Baile Átha Cliath 9, Éire. Fax: +353-1-806-4247 www.met.ie E-mail: met.eireann@met.ie Marine Casualty Investigation Board Casually Investigation 8 Leeson Lane Dublin 2 2 1 FEB 2013 20/2/2013 a Imscrudu Our Ref. WS3018/2_14936 Your Ref. MCIB/12/230 Re: Estimate of weather conditions in the sea area 51° 12'N 8° 37'W, on the 14th February 2013, between 14 hours and midnight. Dear Please find enclosed the above report. Yours sincerely,

MET ÉIREANN The Irish Meteorological Service Glasnevin Hill, Cnoc Ghlas Naion Tel: +353-1-806 4200 Dublin 9, Ireland, Baile Átha Cliath 9, Éire. Fax: +353-1-806 4247 E-mail: met.eireann@met.ie www.met.ie 20/2/2013 Our Ref. WS 3018/2 149 Your Ref. MCIB/12/230 Estimate of weather conditions in the sea area at 51° 12'N 8° 37'W, on the 14th February 2013, between 14 hours and midnight General Situation A weak ridge of High Pressure was moving in over the area from the Atlantic. Details: Winds: Moderate, Force 4 at first, decreased slowly during the period to Light, Force 3. Weather: partly cloudy at first, mostly clear skies later, sunny spells during daylight hours and clear skies later. There were isolated showers in the area in the early part of the period. Visibility: good Seastate: Rough, mainly swell from a westerly direction and a Moderate sea from a northwesterly direction Research, Environment & Applications Division Met Éireann

				IREAN	rological Servic	10	
V		11	ie mish	Meteo	rological servic	e	
ME _A éire	∃⊤ ann		asnevin H Iblin 9, Ir	and the second second	Cnoc Ghlas Naíon Baile Átha Cliath 9, 1 www.met.ie	Éire. Fax: +35	3-1-806 4200 3-1-806 4247 met.cireann@n
-			Beau	iort Sca	ale of Wind	and the state line	
Force	Description		ced"	Specifica	tion		Wave height**
-		knots	km/hr	-sea			metres)
0	Calm Light air	<1 1-3	<1 1-5	Sea like i Ripples	mirror		0.1 (0.1)
2	Light breeze	4-6	6-11	Small wa			0.2 (0.3)
34	Gentle breeze Moderate breez	7-10 c 11-16	12-19 20-28	Small wa	velets, crests begin to bre ves becoming longer, free	ax ment white horses	0.6 (1) 1 (1.5)
5	Fresh breeze	17-21	29-38	Moderate	waves, many white hors	es, chance of spray	2 (2.5)
6 7	Strong breeze Near gale	22-27 28-33	39-49 50-61		ves, white foam crests, pr s up, streaks of white foar		3 (4) 4 (5.5)
8	Gale	34-40	62-74	Moderate	ly high waves of greater	length	5.5 (7.5)
9	Strong gale	41-47	75-88		ves, dense streaks of foam y reduce visibility	•	7 (10)
10	Storm	48-55	89-102		i waves, long overhangin	g crests,	9 (12.5)
11	Violent storm	56-63	103-117	Exception	hally high waves, long wh	ite foam patches	
12	Hurricane	64+	117	cover sea Air filled	with foam and spray, sea	completely white	11.5 (16) 14 (-)
	*Speed = mean spee **Wave height is on Bracketed figures	y intended as a	a guide to wha	netnes. it may be expe			
	**Wave height is on Bracketed ligures	y intended as a indicate the pro	beight of 10 s	netnes. it may be expe	d.		1.11.
	eights / State	e Intended as a indicate the pro	height of 10 s a guide to wha obable maxim	netzes. et may be expe um wave heigt	^a Visibility Desc	riptions of vis	ibility mean
The way	eights / State	v intended as a indicate the pro	height of 10 r a guide to wha souble maximum al distan	nettes. It may be expe um wave heigt	⁴ <u>Visibility Desc</u> the following:		
The way between	eights / State	of Sea the vertical the prec	a guide to wha a babb maximum al distan ceeding o	netres. It may be expe um wave heigh ce pr	⁴ <u>Visibility Desc</u> the following: Visibility	Visibility	in nautical
The way between followin	eights / State re height is the the crest and g trough. The	of Sea the vertical the prece table be	a guide to what a guide to what abable maximum al distan ceding o elow giv	netzes. ti may be expe um wave heigh ce or ves a	⁴ <u>Visibility Desc</u> the following:		in nautical
The way between followin descripti	"Wave beight is on Bracketod ligares eights / State ve height is th the crest and ag trough. The ion of the wa	of Sea the vertical the prece- table be ve system	a guide to the a soulde to what soulde to what sould to what sould to what sould to what sould to what sould to what sould the sould sould to the sould to the sould to what sould to wh	nettes it may be expe unit wave heigh ce or ves a tated	⁴ <u>Visibility Desc</u> the following: Visibility	Visibility miles (kild More than	in nautical
The way between followin descripti with a ra	"Wave beight is on Bracketod ligares eights / State ve height is th the crest and ag trough. The ion of the wat ange of signif	of Sea of Sea le vertical the prece table be ve system icant wa	al distan ceding o elow giv n associ	ce vers a iated hts.	⁴ <u>Visibility Desc</u> the following: Visibility (Descriptive) Good	Visibility miles (kild More than km)	in nautical ometres) 5 nm (> 9
The way between followin descripti with a ra The Sign	"Wave beight is of Bracketod ligures eights / State ve height is the the crest and ang trough. The ion of the wa ange of signif nificant wave	of Sea e vertica the procession of the procession of the procession of the procession the procession of the procession of the procession of the procession of the procession of the procession of the procession of the procession of the procesion of the procession of the procession of the procession of	al distan ceding o elow giv m associ twe heights	ce or ves a iated hts. d as the	Visibility Desc the following: Visibility (Descriptive) Good Moderate	Visibility miles (kild More than km) 2 - 5 nm (in nautical ometres) 5 nm (> 9 4 - 9 km)
The way between followin descripti with a ra The Sign average	"Wave height is of Bracketod ligares eights / State ve height is the the crest and ange trough. The ion of the war ange of signif nificant wave height of the	of Sea e vertica the prece table be ve system icant wa height is highest of	al distan ceding of elow given associ ve heigi s define one-thir	cce or ves a iated hts. d as the d of the	⁴ <u>Visibility Desc</u> the following: Visibility (Descriptive) Good	Visibility miles (kild More than km) 2 - 5 nm (in nautical ometres) 5 nm (> 9
The way between followin descripti with a ra The Sign average waves. ("Wave height is of Bracketod ligares eights / State ve height is the the crest and ange trough. The ion of the wa ange of signif nificant wave height of the It is very clos	of Sea e vertical the proce- e table be- ve system icant wa height is highest of se to the	al distan ccding o clow given associated associated al distan ccding o clow given associate s define one-thir value o	cce or ves a iated hts. d as the d of the	Visibility Desc the following: Visibility (Descriptive) Good Moderate	Visibility miles (kild More than km) 2 - 5 nm (in nautical ometres) 5 nm (> 9 4 - 9 km) 4 (1 - 4 km)
The way between followin descripti with a ra The Sign average waves. (height g	"Wave height is of Bracketod ligares eights / State ve height is the the crest and ange trough. The ion of the wa ange of signif nificant wave height of the It is very clos iven when mi	of Sea e vertical the proce- e table be- ve system icant wa height is highest of se to the aking vis	al distan ccding o clow given associated associated al distan ccding o clow given associate s define one-thir value of sual	cce or ves a iated hts. d as the d of the	Visibility Desc the following: Visibility (Descriptive) Good Moderate Poor	Visibility miles (kild More than km) 2-5 nm (0.5-2 nm	in nautical ometres) 5 nm (> 9 4 - 9 km) 4 (1 - 4 km)
The way between followin descripti with a ra The Sign average waves. (height g observat	"Wave height is of Bracketed Bigures eights / State ve height is the the crest and ag trough. The ion of the war ange of signif nificant wave height of the It is very close iven when mu-	of Sea e vertica the prece- e table be ve system icant wa height is highest of se to the aking vis height.)	al distan ceding o elow give m associ ve heigl s define one-thir value o sual	ce or ves a tated ths. d as the f wave	Visibility Desc the following: Visibility (Descriptive) Good Moderate Poor	Visibility miles (kild More than km) 2-5 nm (0.5-2 nm Less than	in nautical ometres) 5 nm (> 9 4 - 9 km) 4 (1 - 4 km)
The way between followin descripti with a ra The Sign average waves. (height g observat Sea Sta	"Wave height is of Bracketed Bigures eights / State ve height is the the crest and ange trough. The ion of the war ange of signif nificant wave height of the It is very clos iven when me tions of wave ate	of Sea e vertical the prece table be ve system icant wa height is highest of se to the aking vis height.)	al distan ccding o elow giv n associ ve heigl s define one-thir value of sual	retres. In may be expe ann wave beight cee or vers a iaited this. d as the d of the f wave	Visibility Desc the following: Visibility (Descriptive) Good Moderate Poor	Visibility miles (kild More than km) 2-5 nm (0.5-2 nm Less than	in nautical ometres) 5 nm (> 9 4 - 9 km) 4 (1 - 4 km)
The way between followin descripti with a ra The Sign average waves. (height g observat	"Wave height is of Bracketed Bigures eights / State ve height is the the crest and ange trough. The ion of the war ange of signif nificant wave height of the It is very clos iven when me tions of wave ate	of Sea e vertica the prece table bo ve system icant wa height is highest of se to the aking vis height.) Signific height i	al distan ceding o elow give m associ ve heigl s define one-thir value o sual	retres. In may be expe ann wave beight cee or vers a iaited this. d as the d of the f wave	Visibility Desc the following: Visibility (Descriptive) Good Moderate Poor Fog	Visibility miles (kild More than km) 2-5 nm (0.5-2 nm Less than	in nautical ometres) 5 nm (> 9 4 - 9 km) 4 (1 - 4 km)
The way between followin descripti with a ra The Sign average wayes. (height g observat Sea Sta (Descr Calm	"Wave beight is on Bracketed Bigares eights / State ve height is the the crest and ange trough. The ion of the wa ange of signif nificant wave height of the It is very close iven when me tions of wave ate iptive)	of Sea e vertical the prece- e table bo ve system icant wa height is highest o se to the aking vis- height.) Signific height i 0 - 0.1	al distan ceding of euide to what obtaile maximum al distan ceding of elow give m associ tive heigi s define one-thir value of sual cant Wa in meter	retres. In may be expe ann wave beight cee or vers a iaited this. d as the d of the f wave	Visibility Desc the following: Visibility (Descriptive) Good Moderate Poor	Visibility miles (kild More than km) 2-5 nm (0.5-2 nm Less than	in nautical ometres) 5 nm (> 9 4 - 9 km) 4 (1 - 4 km)
The way between followin descripti with a ra The Sign average waves. (height g observati Sea Sta (Descr Calm Smootl	"Wave height is of Bracketed Bigures eights / State ve height is the the crest and ange trough. The ion of the war ange of signif nificant wave height of the It is very clos iven when me tions of wave ate	of Sea e vertical the proce- e table bo- ve system icant wa height is highest of se to the aking vis- height.) Signific height i 0-0.1 0.1-0.	al distan ceding of euide to what obtaile maximum al distan ceding of elow give m associ tive heigh s define one-thir value of sual cant Wa in meter	retres. In may be expe ann wave beight cee or vers a iaited this. d as the d of the f wave	Visibility Desc the following: Visibility (Descriptive) Good Moderate Poor Fog Note:	Visibility miles (kild More than km) 2 - 5 nm (0.5 - 2 nm Less than 1km)	in nautical ometres) 5 nm (> 9 4 - 9 km) 1 (1 - 4 km) 0.5 nm (<
The way between followin descripti with a ra The Sign average wayes. (height g observati Sea Sta (Descri Calm Smootl Slight	"Wave height is on Bracketod Bigures weights / State we height is the the crest and ange trough. The ion of the wa ange of signif mificant wave height of the It is very clos iven when mi tions of wave ate iptive) h(Wavelets)	of Sea e vertical the proce- e table bo- ve system icant wa height is highest of se to the aking vis- height.) Signific height i 0-0.1 0.1-0. 0.5-1.	al distan ceding of euide to what obtaile maximum al distan ceding of elow give m associ tive height s define one-thir value of sual cant Wa in meter .5 .25	retres. In may be expe ann wave beight cee or vers a iaited this. d as the d of the f wave	Visibility Desc the following: Visibility (Descriptive) Good Moderate Poor Fog Note: If there are no m	Visibility miles (kild More than km) 2 - 5 nm (0.5 - 2 nm Less than 1km)	in nautical ometres) 5 nm (> 9 4 - 9 km) 1 (1 - 4 km) 0.5 nm (<
The way between followin descripti with a ra The Sign average wayes. (height g observat Sea Sta (Descri Calm Smoot Slight Modern	"Wave height is on Bracketod Bigures weights / State we height is the the crest and ange trough. The ion of the wa ange of signif mificant wave height of the It is very clos iven when mi tions of wave ate iptive) h(Wavelets) ate	of Sea e vertical the proce- e table bo- ve system icant wa height is highest (se to the aking vis- height.) Signific height i 0-0.1 0.1-0. 0.5-1. 1.25-2	al distan ceding of euide to what obtaile maximum al distan ceding of elow give m associ tive height s define one-thir value of sual cant Wa in meter .5 .25 2.5	retres. In may be expe ann wave beight cee or vers a iaited this. d as the d of the f wave	Visibility Desc the following: Visibility (Descriptive) Good Moderate Poor Fog <u>Note:</u> If there are no m observations ava	Visibility i miles (kild More than km) 2 - 5 nm (0.5 - 2 nm Less than 1km)	in nautical ometres) 5 nm (> 9 4 - 9 km) 1 (1 - 4 km) 0.5 nm (< or exact locatio
The way between followin descripti with a ra The Sign average wayes. (height g observati Sea Sta (Descri Calm Smootl Slight	"Wave height is on Bracketod Bigures weights / State we height is the the crest and ange trough. The ion of the wa ange of signif mificant wave height of the It is very clos iven when mi tions of wave ate iptive) h(Wavelets) ate	of Sea e vertical the proce- e table bo- ve system icant wa height is highest of se to the aking vis- height.) Signific height i 0-0.1 0.1-0. 0.5-1.	al distan ceding of euide to what obtaile maximum al distan ceding of elow give m associ tive height s define one-thir value of sual cant Wa in meter .5 .25 2.5	retres. In may be expe ann wave beight cee or vers a iaited this. d as the d of the f wave	Visibility Desc the following: Visibility (Descriptive) Good Moderate Poor Fog Note: If there are no m observations ava these estimated of	Visibility i miles (kild More than km) 2 - 5 nm (0.5 - 2 nm Less than 1km)	in nautical ometres) 5 nm (> 9 4 - 9 km) (1 - 4 km) 0.5 nm (< or exact location based on all
The way between followin descripti with a ra The Sign average wayes. (height g observat Sea Sta (Descri Calm Smoot Slight Modern	"Wave height is on Bracketod Bigures weights / State we height is the the crest and ange of signif mificant wave height of the It is very clos iven when mi tions of wave ate iptive) h(Wavelets) ate	of Sea e vertical the proce- e table bo- ve system icant wa height is highest (se to the aking vis- height.) Signific height i 0-0.1 0.1-0. 0.5-1. 1.25-2	al distan ceding of euide to what obtaile maximum al distan ceding of elow give m associ tive height s define one-thir value of sual cant Wa in meter .5 .25 2.5	retres. In may be expe ann wave beight cee or vers a iaited this. d as the d of the f wave	Visibility Desc the following: Visibility (Descriptive) Good Moderate Poor Fog Note: If there are no m observations ava these estimated of available meteor	Visibility i miles (kild More than km) 2 - 5 nm (0.5 - 2 nm Less than 1km) easurements islable for an econditions are ological measurements	in nautical ometres) 5 nm (> 9 4 - 9 km) (1 - 4 km) 0.5 nm (< or exact location based on all surements ar
The way between followin descripti with a ra The Sign average wayes. (height g observat Sea Sta (Descri Calm Smoot Slight Moder Rough Very ra	"Wave height is on Bracketod Bigures weights / State we height is the the crest and ange of signif mificant wave height of the It is very clos iven when mi tions of wave ate iptive) h(Wavelets) ate	of Sea e vertical the proce- e table be- ve system icant wa height is highest of se to the aking vis height.) Signific height i 0-0.1 0.1-0. 0.5-1. 1.25-2 2.5-4	al distan ceding of euide to what obtaile maximum al distan ceding of elow give m associ tive height s define one-thir value of sual cant Wa in meter .5 .25 2.5	retres. In may be expe ann wave beight cee or vers a iaited this. d as the d of the f wave	Visibility Desc the following: Visibility (Descriptive) Good Moderate Poor Fog Note: If there are no m observations ava these estimated of	Visibility i miles (kild More than km) 2 - 5 nm (0.5 - 2 nm Less than 1km) easurements islable for an econditions are ological measurements	in nautical ometres) 5 nm (> 9 4 - 9 km) (1 - 4 km) 0.5 nm (< or exact location based on all surements ar
The way between followin descripti with a ra The Sign average wayes. (height g observat Sea Sta (Descr Calm Smoot Slight Moder Rough Very ra High	"Wave height is on Bracketod Bigures eights / State ve height is the the crest and ing trough. The ion of the wa ange of signif mificant wave height of the It is very clos iven when m tions of wave ate iptive) h(Wavelets) ate	of Sea e vertical the proce- e table be- ve system icant wa height is highest of se to the aking vis- height.) Signific height i 0-0.1 0.1-0. 0.5-1. 1.25-2 2.5-4 4-6	al distan ceding of euide to what obtaile maximum al distan ceding of elow give m associ tive height s define one-thir value of sual cant Wa in meter .5 .25 2.5	entres. In may be expe ann wave beight cee or vers a iaited this. d as the d of the f wave	Visibility Desc the following: Visibility (Descriptive) Good Moderate Poor Fog Note: If there are no m observations ava these estimated of available meteor	Visibility i miles (kild More than km) 2 - 5 nm (0.5 - 2 nm Less than 1km) easurements ilable for an e conditions are ological meas ich have been	in nautical metres) 5 nm (> 9 4 - 9 km) (1 - 4 km) 0.5 nm (< or exact location based on all surements an correlated of
The way between followin descripti with a ra The Sign average wayes. (height g observat Sea Sta (Descr Calm Smoot Slight Noder Rough Very ra High Very h	"Wave beight is on Bracketod Byares eights / State ve height is the the crest and ig trough. The ion of the wa ange of signif mificant wave height of the It is very clos iven when m tions of wave ate iptive) h(Wavelets) ate ough igh	of Sea e vertical the proce- e table be- ve system icant wa height is highest of se to the aking vis- height.) Signific 0-0.1 0.1-0. 0.5-1. 1.25-2 2.5-4 4-6 6-9 9-14	al distan ceding of euide to what shall distan ceding of elow given associ two heights s define one-thir value of sual cant Wa in meter .5 .25 2.5	entres. In may be expe ann wave beight cee or vers a iaited this. d as the d of the f wave	Visibility Desc the following: Visibility (Descriptive) Good Moderate Poor Fog Note: If there are no m observations ava these estimated of available meteor observations wh	Visibility i miles (kild More than km) 2 - 5 nm (0.5 - 2 nm Less than 1km) easurements ilable for an e conditions are ological meas ich have been	in nautical metres) 5 nm (> 9 4 - 9 km) (1 - 4 km) 0.5 nm (< or exact location based on all surements an correlated of
The way between followin descripti with a ra The Sign average wayes. (height g observal Sea Sta (Descr Calm Smoot Slight Noder Rough Very ra High Very h Phenor	"Wave beight is on Bracketod Byares eights / State ve height is the the crest and ig trough. The ion of the wa ange of signif mificant wave height of the It is very clos iven when m tions of wave ate iptive) h(Wavelets) ate ough igh	of Sea e vertical the proce- e table be- ve system icant wa height is highest of se to the aking vis- height.) Signific 0-0.1 0.1-0. 0.5-1. 1.25-2 2.5-4 4-6 6-9 9-14 Over 14	al distan ceding of euile to what obtail of maximum al distan ceding of elow give m associ two heights s define one-thir value of sual cant Wa in meter .5 .25 2.5	vertes. transv be expected transv be expecte	Visibility Desc the following: Visibility (Descriptive) Good Moderate Poor Fog Note: If there are no m observations ava these estimated of available meteor observations wh	Visibility i miles (kild More than km) 2 - 5 nm (0.5 - 2 nm Less than 1km) easurements ilable for an e conditions are ological meas ich have been	in nautical metres) 5 nm (> 9 4 - 9 km) (1 - 4 km) 0.5 nm (< or exact location based on all surements an correlated of



Appendix 7.3 Photographs.




Photograph No. 9: Winch Break Band Note Excessive Corrosion. The Winch was being used in the Lifting Operations



Photograph No. 10: Wear in Winch Guiding on Gear Securing Arrangement

APPENDIX 7.3 Cont.

Appendix 7.3 Photographs.



Photograph No. 11: Winch Guiding on Gear Note Wear on Guiding on Gear Roller



Photograph No. 12: Winch Corroded Foundations

8. CORRESPONDENCE RECEIVED

PAGE

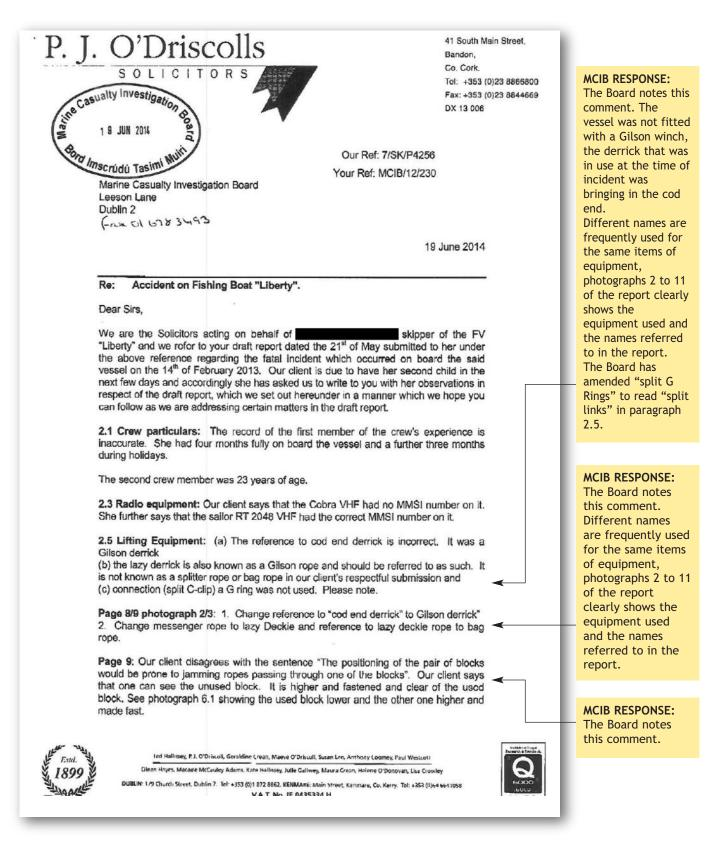
31

- 8.1 Correspondence from P.J. O'Driscolls Solicitors and MCIB response. 32
- **Note:** The names and contact details of the individual respondent have been obscured for privacy reasons.

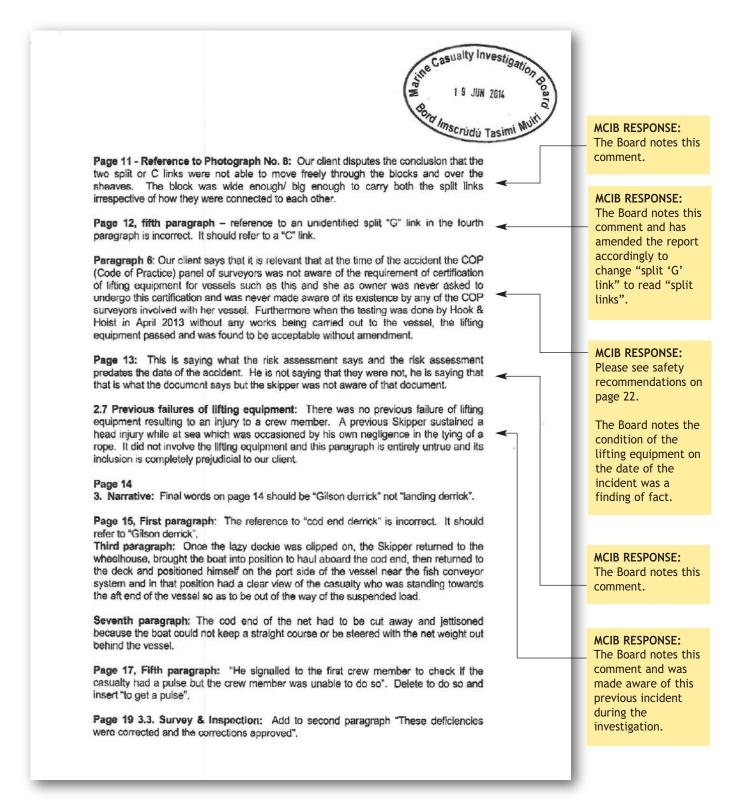
Correspondence 8.1 P.J. O'Driscolls Solicitors (Page 1) and MCIB response

P. J. O'Dr SOLIC SOLIC SOLIC 18 JUN 2014 Bang Inscrudú Tasimi Mul	ITORS	41 South Main Street. Bandon, Co. Cork. Tol: +353 (0)23 8866800 Fax: +353 (0)23 8844669 DX 13 006	MCIB RESPONSE: This person referred to in this letter
Marine Casuality In Leeson Lane Dublin 2 (-ณะ บไ เราช 3	vestigation Board	r Ref: MCIB/12/230 19 June 2014	(name withheld) was not the Skipper and was not present on the vessel at time of incident.
Re: Accident of	on Fishing Boat "Liberty".	11-2	
"Liberty" and we referen vessel on the 14 th next few days and respect of the draft can follow as we at 2.1 Crew particul inaccurate. She h during holidays. The second crew m 2.3 Radio equipm She further says th 2.5 Lifting Equip Gilson derrick (b) the lazy derrick is not known as a s (c) connection (split Page 8/9 photogra 2. Change messer rope.	tors acting on behalf of for to your draft report dated the 21 st of ce regarding the fatal incident which of February 2013. Our client is due to accordingly she has asked us to write the report, which we set out hereunder in re addressing certain matters in the draft lars: The record of the first member ad four months fully on board the vess member was 23 years of age. ent: Our client says that the Cobra VH at the sailor RT 2048 VHF had the com- ment: (a) The reference to cod end is also known as a Gilson rope and shi- splitter rope or bag rope in our client's re- t C-clip) a G ring was not used. Please aph 2/3: 1. Change reference to "cod e- enger rope to lazy Deckie and reference clisagrees with the sentence "The po	 occurred on board the said on have her second child in the to you with her observations in a manner which we hope you fit report. If the crew's experience is sel and a further three months IF had no MMSI number on it. IF had no MMSI number on it. derrick is incorrect. It was a ould be referred to as such. It aspectful submission and mote. end derrick" to Gilson derrick" ce to lazy deckle rope to bag 	MCIB RESPONSE: Information received in respect of this crewmember's experience was provided by the individual directly to the investigator. The age of the casualty used in the draft report was taken from the original autopsy report given to the MCIB. Following receipt of the amended autopsy report, the age has now been amended to read age 24 (DOB 11/12/88). The MCIB has amended the report accordingly.
that one can see	jamming ropes passing through one o the unused block. It is higher and far	stened and clear of the used	
Made fast.	Aph 6.1 showing the used block lower W, P.J. O'Driscoll, Geraldine Crean, Maeve O'Driscoll, Susan Lee, A acture McCauley Adams, Kate Hallinsey, Julle Galiway, Maura Crea vect. Dublin 7. Tel: +353 (0)1 872 8862, KENMARE: 35364 H	nthony Loomey, Paul Westcots n, Halene O'Donovan, Lise Crowley	MCIB RESPONSE: The Board notes that the Radio Surveyor's report indicates that Cobra VHF had incorrect MMSI number programmed into it.

Correspondence 8.1 P.J. O'Driscolls Solicitors (Page 1 repeated) and MCIB response



Correspondence 8.1 P.J. O'Driscolls Solicitors (Page 2) and MCIB response



Correspondence 8.1 P.J. O'Driscolls Solicitors (Page 2 repeated) and MCIB response

Casualty Investigation **MCIB RESPONSE:** The Board notes this 1 9 JUN 2014 comment and amended the report mscrudú Tasimi to read 'cod end derrick'. Page 11 - Reference to Photograph No. 8: Our client disputes the conclusion that the two split or C links were not able to move freely through the blocks and over the MCIB RESPONSE: sheaves. The block was wide enough/ big enough to carry both the split links The Board notes this irrespective of how they were connected to each other. comment and states Page 12, fifth paragraph - reference to an unidentified split "G" link in the fourth cod end derrick is paragraph is incorrect. It should refer to a "C" link. the correct terminology. Paragraph 6: Our client says that it is relevant that at the time of the accident the COP (Code of Practice) panel of surveyors was not aware of the requirement of certification of lifting equipment for vessels such as this and she as owner was never asked to undergo this certification and was never made aware of its existence by any of the COP surveyors involved with her vessel. Furthermore when the testing was done by Hook & MCIB RESPONSE: Hoist in April 2013 without any works being carried out to the vessel, the lifting The Board notes this equipment passed and was found to be acceptable without amendment. comment and states Page 13: This is saying what the risk assessment says and the risk assessment this information was predates the date of the accident. He is not saying that they were not, he is saying that provided by the that is what the document says but the skipper was not aware of that document. Skipper of the vessel, who was 2.7 Previous failures of lifting equipment: There was no previous failure of lifting present at the equipment resulting to an injury to a crew member. A previous Skipper sustained a incident. head injury while at sea which was occasioned by his own negligence in the tying of a rope. It did not involve the lifting equipment and this paragraph is entirely untrue and its inclusion is completely prejudicial to our client. Page 14 3. Narrative: Final words on page 14 should be "Gilson derrick" not "landing derrick". **MCIB RESPONSE:** The Board notes this Page 15, First paragraph: The reference to "cod end derrick" is incorrect. It should comment and states refer to "Gilson derrick" Third paragraph: Once the lazy deckie was clipped on, the Skipper returned to the this information was wheelhouse, brought the boat into position to haul aboard the cod end, then returned to given by the Skipper the deck and positioned himself on the port side of the vessel near the fish conveyor of the vessel. system and in that position had a clear view of the casualty who was standing towards the aft end of the vessel so as to be out of the way of the suspended load. Seventh paragraph: The cod end of the net had to be cut away and jettisoned because the boat could not keep a straight course or be steered with the net weight out MCIB RESPONSE: behind the vessel. The Board notes this comment and states Page 17, Fifth paragraph: "He signalled to the first crew member to check if the this information was casualty had a pulse but the crew member was unable to do so". Delete to do so and given by the Skipper insert "to get a pulse". of the vessel. Page 19 3.3. Survey & Inspection: Add to second paragraph "These deficiencies were corrected and the corrections approved". MCIB RESPONSE: The Board notes this comment. Deficiencies as described were



present at time of

incident.

Correspondence 8.1 P.J. O'Driscolls Solicitors (Page 3) and MCIB response

B 15 JUN	estigation	
Add to Third paragraph "The MCIB inspection of the vessel following the incident highlighted deficiencies with radio equipment, first aid equipment, crew certification and safety equipment. These deficiencies wore corrected".	asimi Muni	MCIB RESPONSE: The Board notes this comment. Deficiencies as described were present at time of incident.
Page 20, 4.1: - Should correctly be "The connection between the bag rope and the unidentified split link failed.		MCIB RESPONSE: The Board notes this
4.2: Our client disputes the contents of this paragraph. The block was big enough to take even jammed split links through them and there is no suggestion that the block size in any way contributed to the accident.	←	comment. Different names are frequently used for
4.3 Second paragraph: – The reference to lazy deckie rope should be changed to bag rope and the reference to messenger rope should be changed to lazy deckie rope.	←	the same items of equipment, photographs 2 to 11
Page 21, first paragraph our client feels should read		of the report clearly
"If a rope or split links got jammed in the derrick block the winch could put forces on the rope or splices that they would be unable to withstand. In this instance the bag rope clearly failed. It may have been in poor condition resulting in its failure. It has been lost.		shows the equipment used and the names referred to in the report.
Our client disputes entirely that if the elements of the lifting equipment had been examined as required by Section 61 that the chances of the accident occurring would have been substantially reduced. Neither the lifting equipment nor its condition failed. What failed was a bag rope attached to a split link. When tested the lifting equipment passed this inspection entirely without amendment.	•	
4.4. Personal Protective Equipment: Our client points out that the Code of Practice Protection of Crew, a copy of which we attach, does not include a requirement for a hard hat.	14	MCIB RESPONSE: The Board notes this comment.
4.5 Risk Analysis: "There was no verification of the compatibility of the equipment		comment.
placed onboard in Dunmore East with the existing lifting equipment carried out". This is true.		
Page 22, 4.6: Our client points out that the record that you have of the first crew member's experience is inaccurate.		MCIB RESPONSE: The Board notes this comment. Different
4.7 Radio Equipment: Our client points us that the reason it was not possible for MEDICO Cork to communicate directly with the vessel was that it was fishing at the outer extremity of the VHF range and the weather was not good. The deficiencies in	- 4	names are frequently used for the same items of
the vessel's radio equipment were not the cause of this difficulty and these factors should be taken into account.	- 1	equipment, photographs 2 to 11 of the report clearly
Conclusions 5.1, Second paragraph: the tachment of the bag rope - not the lazy deckie rope failed.		shows the equipment used and the names referred to in the report.
	_	MCIB RESPONSE: The Board notes this comment.

Correspondence 8.1 P.J. O'Driscolls Solicitors (Page 3 repeated) and MCIB response

Casualty Investigation **MCIB RESPONSE:** The Board notes this 1 5 JUN 2014 Imscrudu Tasimi Add to Third paragraph "The MCIB inspection of the vessel following the incident highlighted deficiencies with radio equipment, first aid equipment, crew certification and safety equipment. These deficiencies word corrected". Page 20, 4.1: - Should correctly be "The connection between the bag rope and the unidentified split link failed. 4.2: Our client disputes the contents of this paragraph. The block was big enough to take even jammed split links through them and there is no suggestion that the block size in any way contributed to the accident. 4.3 Second paragraph: - The reference to lazy deckie rope should be changed to bag rope and the reference to messenger rope should be changed to lazy deckie rope. Page 21, first paragraph our client feels should read "If a rope or split links got jammed in the derrick block the winch could put forces on the rope or splices that they would be unable to withstand. In this instance the bag rope clearly failed. It may have been in poor condition resulting in its failure. It has been lost. Our client disputes entirely that if the elements of the lifting equipment had been examined as required by Section 61 that the chances of the accident occurring would have been substantially reduced. Neither the lifting equipment nor its condition failed. What failed was a bag rope attached to a split link. When tested the lifting equipment passed this inspection entirely without amendment. loads 4.4. Personal Protective Equipment: Our client points out that the Code of Practice Protection of Crew, a copy of which we attach, does not include a requirement for a hard hat. 4.5 Risk Analysis: "There was no verification of the compatibility of the equipment placed onboard in Dunmore East with the existing lifting equipment carried out". This is true. The net that was used was the skipper's net so this is true. Page 22, 4.6: Our client points out that the record that you have of the first crew member's experience is inaccurate. 4.7 Radio Equipment: Our client points us that the reason it was not possible for MEDICO Cork to communicate directly with the vessel was that it was fishing at the outer extremity of the VHF range and the weather was not good. The deficiencies in the vessel's radio equipment were not the cause of this difficulty and these factors should be taken into account. Conclusions 5.1, Second paragraph: the tachment of the bag rope - not the lazy deckie rope failed.

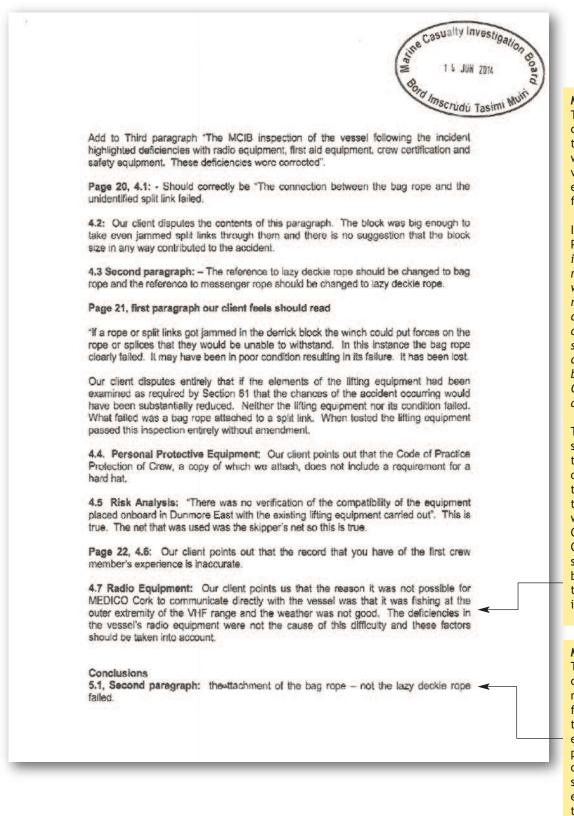
comment and points out that the statutory requirement is that personal protective equipment be provided. Please refer to the Code of Practice attachement 6.1.5. The risk assessment for the "FV Liberty" states in the section entitled Personal Working Gear: All crewmembers have suitable oilskins, gloves, safety boots with toe and sole protection. This item is ticked as in place.Hard hats are provided and worn when slinging or lifting This item is ticked as not done.

The Owner signed a safety policy, which states: Provide Personal Protective Equipment for everyone on-board including a Personal Flotation Device (PFD) and ensure they are worn.

MCIB RESPONSE: The Board notes this comment.

MCIB RESPONSE: Please refer to previous comment at 2.1.

Correspondence 8.1 P.J. O'Driscolls Solicitors (Page 3 repeated) and MCIB response



MCIB RESPONSE: The Board notes this

comment and states the radio equipment was defective. The vessel had radio equipment on-board for the A1 area.

In the Code of Practice the A1 area is defined as: "A1 means an area within the radiotelephone coverage of at least one VHF coast station in which continuous alerting by Digital Selective Calling is available".

The Owner statement implies that the vessel was operating outside of the A1 range, therefore the vessel was not in Compliance with the Code of Practice and should not have been operating in the area of the incident.

MCIB RESPONSE:

The Board notes this comment. Different names are frequently used for the same items of equipment, photographs 2 to 11 of the report clearly shows the equipment used and the names referred to in the report.

		t 5 JUN 201 Bar Inscrúdú Tasi	stigation Boaroo	
	Our client maintains that crew member resant with the operation of the vessel.	number one was experienced and		MCIB RESPONSE: Please see comment 2.1 in relation to crew particulars.
Your	rs faithfully,		- 1	erew particulars.
			- 1	
Enc.	nt Number 912,600		- 1	
			- 1	
			- 1	
			- 1	
			- 1	
	*		- 1	
			- 1	
			- 1	
			- 1	
			- 1	

Correspondence 8.1 P.J. O'Driscolls Solicitors (Page 4) and MCIB response

Correspondence 8.1 P.J. O'Driscolls Solicitors (Page 5) and MCIB response

(ode or Casualty Investigatio 1 9 JUN 2014 Čhapter 6 **Protection of the Crew** This chapter applies to all vessels, both new and existing, Continte of Simi otherwise stated. 6.1 **Protection of Personnel** 6.1.1 General The requirements set out below are generally applicable to the larger vessels covered by this Code with deckhouses or exposed decks. For smaller vessels where the same risks to personnel exist it is recommended that the same measures be applied to the maximum extent practicable. 6.1.2 Bulwarks, Guard Rails and Handrails The perimeter of an exposed deck should be fitted with bulwarks, guard rails or guard 6.1.2.1 wires of sufficient strength and height for the safety of persons on deck; the height of tubular railings and guard wires being not less than 1000 mm above the deck (915 mm where already fitted), the lower course of rails or wires having a clearance of not more than 230 mm and the remaining courses being evenly spaced. Where there would be unreasonable interference with the efficient operation of the vessel the height may be reduced. Sections of rails or wires may be portable where necessary for the vessel's lishing 6.1.2.2 operations. Access stairways, ladder ways and passageways must be provided with handrails and 6.1.2.3 grab rails for the safety of the crew. A pound barrier should be fitted to separate the creel ropes from the crew. 6.1.2.4 6.1.3 Safety Harnesses Safety harnesses provide excellent protection against falling from exposed decks or 6.1.3.1 into the sea and they should be carried and worn, particularly by single-handed Efficient means for securing lifelines for the safety harnesses should be provided to 6.1.3.2 enable crewmembers to traverse safely the length of the weather deck in bad weather. 6.1.4 Surface of Working Decks Decks to which the crew are expected to have access must be provided with an 6.1.4.1 adequate non-slip surface or efficient non-slip covering. Particular atlention must be paid to the provision of a non-slip surface to any hatch 6.1.4.2 cover fitted on a working deck. The exposed bottom boards of open boats must have a non-slip surface. 6.1.4.3 6.1.5 Personal Protective Equipment In accordance with the Safety, Health and Welfarc at Work Act, 1989 and the Safety, 6.1.5.1 Health and Welfare at Work (General Application) Regulations, 1993, personal protective equipment shall be provided where safety risks to the crew cannot be avoided, or adequately reduced, by structural or mechanical means via the vessel's layout, structure or machinery. Personal protective equipment in the form of clothing, or of items worn over clothing, 6.1.5.2 should be in bright colours contrasting with the marine environment and clearly visible.

40

Correspondence 8.1 P.J. O'Driscolls Solicitors (Page 6) and MCIB response

\$1.5.3 In accordance with the Fishing Vessel (Personal Flotation Devices) Regulations, 2001 (S.I. No. 586 of 2001), a suitable Personal Flotation Device shall be carried for every person on board. Guidance on the selection of personal flotation devices (PFDS) for use on-board fishing vessels can be found in Marine Notice No 7 of 2002. 6.2 Medical Stores All vessels must carry medical stores depending on the length of trip from the nearest 6.2.1 port with adequate medical equipment. 6.2.2 Vessels are classed in three categories, namely: Scagoing or sea-fishing vessels, with no limitation on length of trips. Category A. Category B Seagoing or sea-fishing vessels making trips of less than 150 nautical miles from the nearest port with adequate (a) medical equipment, and less than 175 nautical miles from the nearest port with adequate (b) medical equipment and which remain continuously within range of the helicopter rescue services. Category C Harbour vessels, boats and craft staying within 30 nautical miles of (a) the shore or with no cabin accommodation other than a wheelhouse, and lifeboats and liferafts. (b) 6.2.3 Definitive lists of medical stores and equipment applicable to the three categories of vessel are given in S.I. No. 506 of 1997; European Communities (Minimum Safety And Health Requirements For Improved Medical Treatment On Board Vessels) Regulations, 1997, which sets, out the minimum safety and health requirements for improved medical treatment on board vessels of all kinds. 6.2.4 For reference purposes only, the tables for Category B and Category C vessels are reproduced in Annex 6. 625 'fhe provision and replenishment of the medical supplies on any vessel is the owner's responsibility. The skipper is responsible for the use and maintenance of the medical supplies but he may delegate this function to one or more competent members of the crew. 6.3 Securing or Heavy Items or Equipment and Fishing Gear etc. 6.3.1 Heavy items of equipment such as batteries, cooking appliances and spare gear must be sccurely fastened in place, to prevent movement due to motion of the vessel in a seaway. 6.3.2 Stowage lockers containing heavy items must have lids or doors with secure fastenings. Casualty Investigati JUN 2014 nscrúdú Tasimi

NOTES

42-

NOTES

44